

KRF-21

INCLUDES 1 YEAR PARTS + LABOR/ 5 YEAR COMPRESSOR WARRANTY STAINLESS STEEL REACH-IN FREEZER

Dimensions

Exterior Dimensions (Inches)

Interior Dimensions (Inches)

Packaging Dimensions (Inches)

Capacity (cu. ft.)

Gross Weight (Ibs)

29" x 32.2" x 82.4"

24.5" x 27" x 60.25

28.7" x 33.1" x 88.5"

21 cu. ft.

322 lbs

Construction

NEMA 5-15P

Exterior Material 430 series stainless steel Interior Material Plastic Coated Insulation Material Polyurethane Insulation Thickness (mm) 60 4 of Doors 1

of Doors 1
of Shelves 3

Shelf Material Plastic coated steel

Shelf Load Capacity (lbs/pc)155 lbs

Cooling

Temperature Range -8° ~ -1° F
Refrigerant R290
Refrigerant Amount (oz) 13.4
Maximum Ambient
Temperature Rating 90° F

Defrost Method Electric Defrost

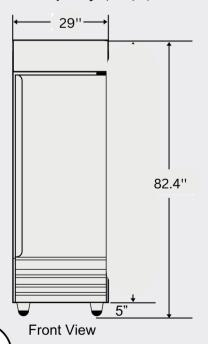
Defrost Power (W) 630
Cooling Method Venti
Temperature Controller

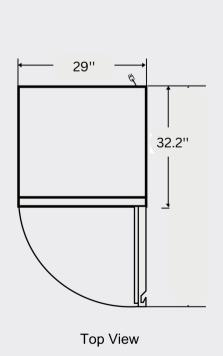
Ventilated er Digital 1/2

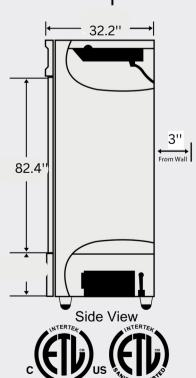
Electrical

Compressor H/P

Voltage (v/Hz) 115/60
Power (W) 650
Power Consumption (kw/24hr) 6.2
Phase 1







COMPLIES WITH ANSI/NSF 7 FOR FOOD SERVICE